#### 1. Scope

This specification governs the performance of the following Nickel-Metal Hydride cylindrical battery pack 1.2V SC 2500mAh. Model: H-SC2500HT Cell size: SC. The data involving the nominal voltage and the approximate weight of the battery pack.

<b>2.</b> Ratings				
Description	Unit	Specification	Conditions	
Nominal Voltage	V	1.2	Unit cell	
Nominal Capacity	mAh	2500	Standard charging / discharging	
Standard Charge	mA	250 (0.1C)	- Ta=0-70℃	
	hrs	14		
Trickle Charge	mA	150 (0.05C)	Ta=0~70℃	
Maximum Continuous Discharge Current	mA	5000 (2.0C)	Ta= -10~70°C	
Storage Temperature	°C	-20-35	Percent 30-50 charged state	
Typical Weight	g	53	Unit cell	

#### 2. Ratings

## **3.** Performance

Unless otherwise stated, tests should be done within one month of delivery under the following conditions:

Relative humidity : 65+20% RH

Ambient Temperature (Ta) : 20+5℃

\*\*\*Notes: Standard charge / discharge condition

Charge: 250 mA (0.1C) x 14 hrs

Discharge: 500 mA (0.2C) to 1.0V

\*\*\*The batteries must be standard discharged before charging

\*\*\*Battery test vide infra:

Test	Unit	Specification	Conditions	Remarks
Capacity	mAh	≥2400	Standard Charge / Discharge	Up to 3 cycles
				allowed
Open Circuit	V	≥1.25	Within 1 hr after standard	Unit cell
Voltage (OCV)			charge	
Internal	$m\Omega$	≤18	Upon fully charge (1 Khz)	Unit cell
Impedance (Ri)				
High Rate	min	≥52	Standard charge, 1 hr rest	Discharge cut-off
Discharge (1.0C)			before discharge	voltage 1.0V
Overcharge	mAh	No leakage	125mA (0.05C) for 5 years	
		nor explosion	standard discharge	
		≥1875 (75%)		
Charge Retention	mAh	≥1875 (75%)	Standard charge, storage for	
		× ,	28 days, standard discharge	
Permanent Charge			IEC 61951-2 (7.4.2.3)	
endurance			For LT,MT cell.	
Short Circuit	N/A	Deformation &	After standard charge, short	
		leakage may	circuit for 1 hr	
		occur but no	(lead wire = $1.0$ mm <sup>2</sup> x	
		explosion	20mm)	

Vibration Resistance	N/A	∆V<0.02V	Charge at 0.1C for 14 hrs, then leave for 24 hrs. Check battery before / after vibration Amplitude: 1.5mm, Vibration: 3000CPM (and direction for 60 mins)	Unit cell
Impact Resistance	N/A	∆V<0.02V	Charge at 0.1C for 14 hrs, then leave for 24 hrs. Check battery before / after drop the wooden board of thickness: 30 mm Height: 50 cm, test for 3 times. Direction is not specified	Unit cell

# 4. Configurations, Dimensions And Markings

Please refer to the related drawing.

## 5. External Appearance

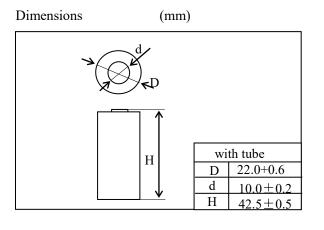
The cell / battery shall be free from cracks, scars, breakage, rust, discoloration, leakage and deformation.

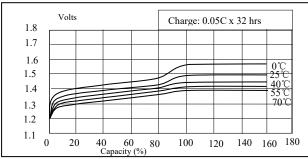
## 6. Warranty

One year limited warranty against workmanship and material defect.

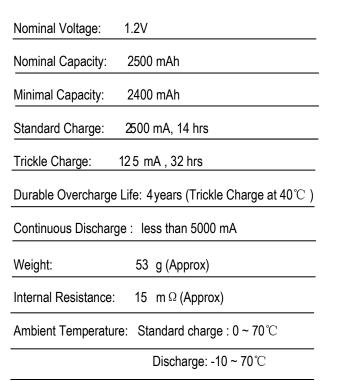
## 7. Cautions

- 1. Reverse charging is not acceptable.
- 2. Charge before use.
- 3. Do not charge / discharge with more than the specified current.
- 4. Do not short circuit the cell / battery.
- 5. Do not incinerate or mutilate the cell / battery.
- 6. Do not solder directly to the cell / battery.
- 7. The life expectancy may be reduced if the cell / battery is subjected to adverse conditions, like extreme temperature, deep cycling, excessive overcharge /over-discharge.
- 8. Store the cell / battery in a cool dry place.
- 9. Keep away form children. If swallowed, contact a physician at once.





0.05C Rate Charging Curves



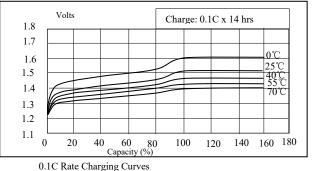
Store: (65+20% RH) Less than six months: -20~35°C

Less than one years: -20~30°C

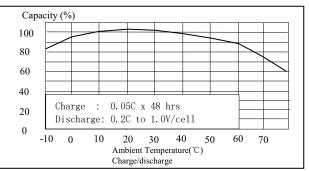
Note:

After charge at 0.1C for 14 hrs and discharge at

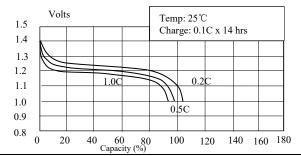
0.2C to 1.0V at 25  $^\circ\!\mathrm{C}$ 



ine nate charging curves



Charging Efficiency



1.0C/0.5C/0.2C Rate Discharging Curves