

SPECIFICATION OF PRODUCT


for Lithium-ion Rechargeable Cell

Model : INR18650-15Q

Mar., 2010

Samsung SDI Co., Ltd. Energy Business Division

SAMSUNG SDI



- 1. Scope
- 2. Description and model name
- 2.1. Description
- 2.2. Model name
- 3. Nominal specification
- 4. Outline dimensions
- 5. Appearance
- 6. Standard test conditions
- 6.1. Environmental conditions
- 6.2. Measuring equipments
- 7. Characteristics
- 7.1. Standard charge
- 7.2. Standard discharge capacity
- 7.3 Standard rated discharge capacity
- 7.4. Initial internal impedance
- 7.5. Temperature dependence of discharge capacity
- 7.6. Temperature dependence of charge capacity
- 7.7. Charge rate capabilities
- 7.8. Discharge rate capabilities
- 7.9. Cycle life
- 7.10. Storage characteristics
- 7.11. Status of the cell as of ex-factory
- 8. Mechanical Characteristics
- 8.1. Drop test
- 8.2. Vibration test
- 9. Safety
- 9.1 Overcharge test
- 9.2 External short-circuit test
- 9.3 Reverse charge test
- 9.4 Heating test
- 10. Warranty
- 11. Others
- 11.1 Storage for a long time
- 11.2 Others
- 12. Packing

Proper use and handling of lithium ion cells

Handling precaution and prohibitions of lithium Ion rechargeable cells and batteries

Samsung SDI emergency contact information

Additional remarks

Revision history

SAMSUNG

SDI

Spec. No.	INR18650-15Q	Version No.	1.6	Sang-Uck Kim	
-----------	--------------	-------------	-----	--------------	--

1. Scope

This product specification has been prepared to specify the rechargeable lithium-ion cell ('cell') to be supplied to the customer by Samsung SDI Co., Ltd.

2. Description and model

- 2.1 Description lithium-ion rechargeable cell
- 2.2 Model INR18650-15Q

3. Nominal Specifications

Item	Specification		
3.1 Nominal discharge capacity	1,500mAh (standard charge /0.2C discharge, 2.5V cut-off)		
3.2 Minimum capacity	1,450mAh (1C disch., 2.5V discharge)		
3.3 Charging voltage	4.2 ± 0.05 V		
3.4 Nominal voltage	3.6V		
3.5 Charging method	CC-CV (100mA cut-off)		
3.7 Charging time	Standard charge : 300min Rapid charge: 30min (at 25 °C)		
3.8 Max. discharge current (continuous)	18A (at 25℃), 60% at 250cycle		
3.9 Discharge cut-off voltage	2.5V		
3.10 Cell weight	43.0g max		
3.11 Cell dimension	Height : 64.60 ± 0.15mm Diameter : 18.15 ± 0.10mm		
3.12 Operating temperature (surface temperature)	Charge : 0 to 50 °C (recharge release < 45 °C) Discharge: -20 to 75 °C (Re-discharge release < 60 °C)		
3.13 Storage temperature	1 year: -20~25℃(1*) 3 months: -30~45℃(1*) 1 months: -30~60℃(1*)		

Note (1): If the cell is kept as ex-factory status (50% of charge),

the capacity recovery rate is more than 90%.

SDI

Spec. No.	INR18650-15Q	Version No.	1.6	Sang-Uck Kim
-----------	--------------	-------------	-----	--------------

4. Outline dimensions

See the attachment (Fig. 1)

5. Appearance

There shall be no such defects as scratch, rust, discoloration, leakage which may adversely affect commercial value of the cell.

6. Standard test conditions

6.1 Environmental conditions

Unless otherwise specified, all tests stated in this specification are conducted at temperature $25\pm5^{\circ}$ °C and humidity $65\pm20\%$.

6.2 Measuring equipment

(1) Ammeter and voltmeter

The ammeter and voltmeter should have an accuracy of the grade 0.5 or higher.

(2) Slide caliper

The slide caliper should have 0.01 mm scale.

(3) Impedance meter

The impedance meter with AC 1kHz should be used.

7. Characteristics

7.1 Standard charge

This "Standard charge" means charging the cell with charge current

0.75A and constant voltage 4.2V 100mA cut-off at 25 $^\circ$ C.

7.2 Standard discharge capacity

The standard discharge capacity is the initial discharge capacity of the cell, which is measured with discharge current of 1,500mA with 2.5V cut-off at 25 $^{\circ}$ C within 1hour after the standard charge.

Standard discharge Capacity \geq 1,450mAh

7.3 Standard rated discharge capacity

The standard discharge capacity is the initial discharge capacity of the cell, which is measured with discharge current of 10A with 2.5V cut-off at 25 $^{\circ}$ C within 1hour after the standard charge.

Standard rated discharge Capacity \geq 1,450mAh

7.4 Initial internal impedance

Initial internal impedance measured at AC 1kHz after standard charge.

Initial internal impedance
$$\leq$$
 30m Ω

7.5 Temperature dependence of discharge capacity

Capacity comparison at each temperature, measured with discharge constant current 10A and 2.5V cut-off after the standard discharge is as follows.

	Discharge temperature						
-20°C -10°C 0°C 25°C 60°C							
60%	75%	80%	100%	100%			

Note: If charge temperature and discharge temperature is not the same,

the interval for temperature change is 3 hours.

Percentage as an index of the capacity at 25 °C (=1,450mAh) is 100%.

7.6 Temperature dependence of charge capacity

Capacity comparison at each temperature, measured with discharge constant current

AMSUNG

SDI

Spec. No. IN	NR18650-15Q	Version No.	1.6	Sang-Uck Kim
--------------	-------------	-------------	-----	--------------

10A and 2.5V cut-off after the standard charge is as follows.

	Charge temperature				Discharge temperature	
	0 ℃	5℃	25 ℃	45 ℃	50 ℃	25 ℃
Relative capacity	80%	90%	100%	95%	95%	230

Note: If charge temperature and discharge temperature is not the same, the interval for temperature change is 3 hours.

Percentage as an index of the capacity at 25°C (=1,450mAh) is 100%.

7.7 Charge rate capabilities

Discharge capacity is measured with constant current 10A and 2.5V cut-off at 25 °C after the cell is charged with 4.2V as follows.

	Charge Condition				
Current	0.75A	Rapid 4A			
Cut-off	100mA	100mA			
Relative Capacity	100%	98%			

Note: Percentage as an index of the discharge capacity at 25°C and 0.75A charging (=1450mAh) is 100%.

7.8 Discharge rate capabilities

Discharge capacity is measured with the various currents in under table and 2.5V cut-off after the standard charge.

	Discharge condition					
Current	0.3A 4A 10A 15A 1					
Relative Capacity	104%	97%	100%	97%	95%	

Note: Percentage as an index of the capacity at 25°C (=1,450mAh) is 100%.

7.9 Cycle life

Each cycle is an interval between the charge (charge current 0.75A) with 100mA cut-off and the discharge (discharge current 18A) with 2.5V cut-off. Capacity after 250cycles,

Capacity \geq 870mAh (60% of the standard capacity at 25 °C)

7.10 Storage characteristics

Capacity after storage for 1 month at 60 $^{\circ}$ from the standard charge,

measured with discharge current 10A with 2.5V cut-off at 25 °C.

Capacity retention(after the storage) \geq 1,015mAh (70% of the capacity at 25 °C)

7.11 Status of the cell as of ex-factory

The cell should be shipped in 50% charged state. In this case, OCV is from 3.75V to 3.85V.

8. Mechanical Characteristics

8.1 Drop test

SDI

Spec. No.	INR18650-15Q	Version No.	1.6	Sang-Uck Kim	
-----------	--------------	-------------	-----	--------------	--

Test method: Cell (as of shipment or full charged) drop onto the oak-board (thickness: \geq 30mm) from 1.0m height at a random direction 6 times.

Criteria: No leakage

8.2 Vibration test

Test method: Cell(as of shipment) is vibrated along 2 mutually perpendicular axes with total excursion of 1.6mm and with

frequency cycling between 10Hz and 55Hz by 1Hz/min.

Criteria: No leakage

9. Safety

9.1 Overcharge test

Test method: To charge with 20A-20V at 25 °C for 2hr.

Criteria: No fire, and no explosion.

9.2 External short-circuit test

Test method: To short-circuit the standard charged cell(or 50% discharged cell) by connecting positive and negative terminal by less than $50m\Omega$ wire for 10min. Criteria: No fire, and no explosion.

9.3 Reverse charge test

Test method: To charge the standard charged cell with charge current 10A By 0V for 2.5 hours.

Criteria: No fire, and no explosion.

9.4 Heating test

Test method: To heat up the standard charged cell at heating rate 5° per minute up to 150° and keep the cell in oven for 10 minutes.

Criteria: No fire, and no explosion.

10. Warranty

Samsung SDI will be responsible for replacing the cell against defects or poor workmanship for 18months from the date of shipping. Any other problem caused by malfunction of the equipment or mix-use of the cell is not under this warranty.

The warranty set forth in proper using and handling conditions described above and excludes in the case of a defect which is not related to manufacturing of the cell.

11. Others

11.1 Storage for a long time

If the cell is kept for a long time(3months or more), It is strongly recommended that the cell is preserved at dry and low-temperature.

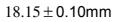
11.2 Other

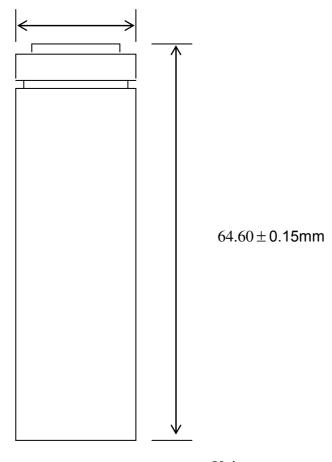
Any matters that specifications does not have, should be conferred with between the both parties.

12. Packing

See Fig.2, Package Drawing

-SAMSUNG SDI Confidential Proprietary –						
Spec. No.	INR18650-15Q	Version No.	1.6	Sang-Uck Kim		





Unit : mm

Fig.1. Outline dimensions of INR18650-15Q

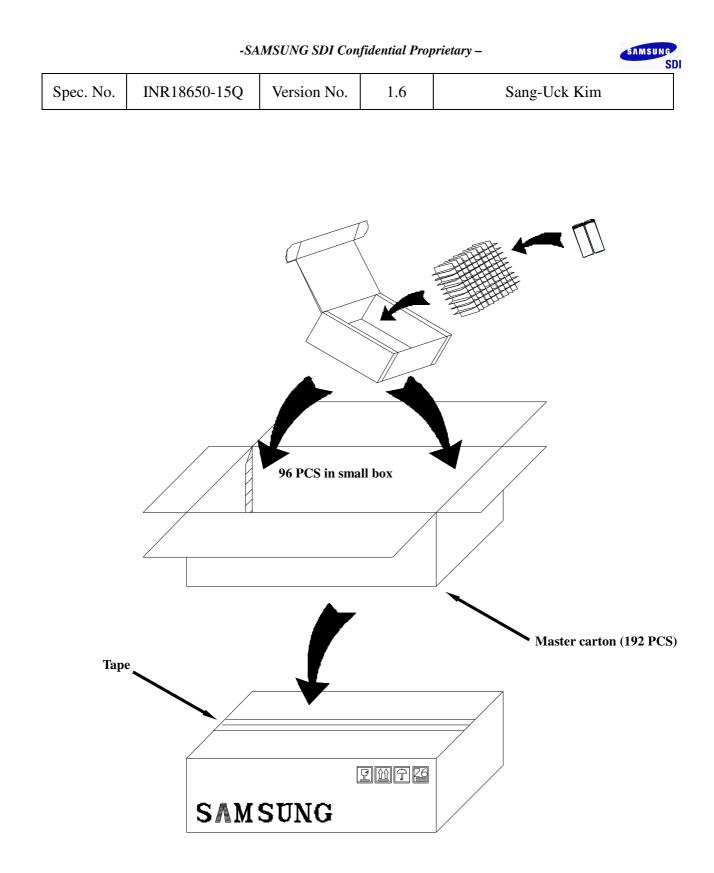


Fig.2. Package drawing

SDI

Spec. No.	INR18650-15Q	Version No.	1.6	Sang-Uck Kim

Proper use and handling of lithium ion cells

See before using lithium-ion cell Supplied by

Samsung SDI Co., Ltd.

1. General

This document has been prepared to describe the appropriate cautions and prohibitions, which the customer should take or employ when the customer uses and handles the lithium ion cell to be manufactured and supplied by Samsung SDI Co., Ltd., in order to obtain optimum performance and safety.

2. Charging

2.1 Charging current

Charging current shall be less than maximum charge current specified in the product specification.

2.2 Charging voltage

Charging shall be done by voltage less than that specified in the product specification.

2.3 Charging time

Continuous charging under appropriate voltage does not cause any loss of characteristics. However, the charge timer is recommended to be installed from a safety consideration, which shuts off further charging at time specified in the product specification.

2.4 Charging temperature

The cell shall be charged within a range of specified temperatures in the product specification.

2.5 Reverse charging

The cell shall be connected, confirming that its poles are correctly aligned. Inverse charging should be strictly prohibited. If the cell is connected improperly, it may be damaged.

3. Discharging

- 3.1 Discharging
 - 3.1.1 The cell shall be discharged at less than maximum discharge current specified in the product specification.
- 3.2 Discharging temperature
 - 3.2.1 The cell shall be discharged within a range of temperatures specified in the product specification.
 - 3.2.2 Otherwise, it may cause loss of characteristics.
- 3.3 Over-discharging
 - 3.3.1 The system should equip with a device to prevent further discharging exceeding discharging cut-off voltage specified in the product specification.(over-discharging)
 - 3.3.2 Over-discharging may cause loss of performance, characteristics and battery function.
 - 3.3.3 Over-discharging may occur by self-discharge if the battery is left for a very long time without any use.
 - 3.3.4 The charger should equip with a device to detect voltage of cell block and to determine recharging procedures.

SDI

Spec. No.	INR18650-15Q	Version No.	1.6	Sang-Uck Kim
-----------	--------------	-------------	-----	--------------

4. Storage

- 4.1 Storage conditions
 - 4.1.1 The cell should be stored within a range of temperatures specified in the product specification.
- 4.1.2 Otherwise, it may cause loss of characteristics, leakage and/or rust. 4.2 Long-term storage
 - 4.2.1 The cell should be used within a short period after charging because long-term storage may cause loss of capacity by self-discharging.
 - 4.2.2. If long-term storage is necessary, the cell should be stored at lower voltage within a range specified in the product specification, because storage with higher voltage may cause more loss of characteristics.

5. Cycle life

- 5.1 Cycle life performance
 - 5.1.1 The cell can be charged/discharged repeatedly up to times specified in the product specification with a certain level of capacity specified in the product specification.
 - 5.1.2 Cycle life may be determined by conditions of charging, discharging, operating temperature and/or storage.

6. Design of system

- 6.1 Connection between the cell and the battery
 - 6.1.1 The cell should not be soldered directly with other cells. Namely, the cell should be welded with leads on its terminal and then be soldered with wire or leads to solder.
 - 6.1.2 Otherwise, it may cause damage of component, such as separator and insulator, by heat generation.
- 6.2 Positioning the battery in the system
 - 6.2.1 The battery should be positioned as possible as far from heat sources and high temperature components.
 - 6.2.2 Otherwise, it may cause loss of characteristics.
 - 6.2.3 The recommended spacing between the cells is more than 1mm.
- 6.3 Mechanical shock protection of the battery
 - 6.3.1 The battery should be equipped with appropriate shock absorbers in order to minimize shock.
 - 6.3.2 Otherwise, it may cause shape distortion, leakage, heat generation and/or rupture and/or open circuit.
- 6.4 Short-circuit protection of the cell
 - 6.4.1 The cell equips with an insulating sleeve to protect short-circuit which may occur during transportation, battery assembly and /or system operation.
 - 6.4.2 If the cell sleeve is damaged by some cause such as outside impact, it may cause short-circuit with some wiring inside the battery.
- 6.5 Connection between the battery and charger/system
 - 6.5.1 The battery should be designed to be connected only to the specified charger and system.
 - 6.5.2 A reverse connection of the battery, even in the specified system, should be avoided by employing special battery design such as a special terminals.
- 6.6 Pack design
 - 6.6.1 The current consumption of the battery pack should be under 10uA at sleep mode.

SDI

Spec. No.	INR18650-15Q	Version No.	1.6	Sang-Uck Kim
-----------	--------------	-------------	-----	--------------

- 6.6.2 Cell Voltage monitoring system.
 - The system (Charger or Pack) should equip with a device to monitor each voltage of cell block and to stop charging if the cell imbalance happened.
- 6.6.4 The battery pack or system should have warning system such as over temperature, over voltage, over current, and so on.

7. Battery pack assembly

- 7.1 Prohibition of usage of damaged cell
 - 7.1.1 The cell should be inspected visually before battery assembly.
 - 7.1.2 The cell should not be used if sleeve-damage, can-distorsion and/or electrolyte-smell is detected.
- 7.2 Terminals handling
 - 7.2.1 Excessive force on the negative terminal should be avoided when external lead is welled.
- 7.3 Transportation
 - 7.3.1 If the cell is necessary to transported to other place, such as the battery manufacturer, careful precautions should be taken to avoid damage of cell.

8. Others

- 8.1 Disassembly
 - 8.1.1 The cell should not be dismantled from the battery pack.
 - 8.1.2 Internal short-circuit caused by disassembly may lead to heat generation and/or venting.
 - 8.1.3 When the electrolyte is coming in contact with the skin or eyes, flush immediately with fresh water and seek medical advice.
- 8.2 Short-circuiting
 - 8.2.1 Short-circuit results in very high current which leads to heat generation.
 - 8.2.3 An appropriate circuitry should be employed to protect accidental short-circuiting.
- 8.3 Incineration
 - 8.3.1 Incinerating and disposing of the cell in fire are strictly prohibited,
 - because it may cause rupture and explosion.
- 8.4 Immersion
 - 8.4.1 Soaking the cell in water is strictly prohibited, because it may cause
 - corrosion and leakage of components to be damaged to functions
- 8.5 Mixing use
 - 8.5.1 Different types of cell, or same types but different cell manufacturer's shall not be used, which may lead to cell imbalance, cell rupture or damage to system due to the different characteristics of cell.
- 8.6 Battery exchange
 - 8.6.1 Although the cell contains no environmentally hazardous component, such as lead or cadmium, the battery shall be disposed according to the local regulations when it is disposed.
 - 8.6.2 The cell should be disposed with a discharged state to avoid heat generation by an inadvertent short-circuit.
- 8.7 Caution

The Battery used in this device may present a risk of fire or chemical burn if mistreated.

Do not disassemble, expose to heat above 100 °C or incinerate it.

SAMSUNG

SDI

Spec. No.	INR18650-15Q	Version No.	1.6	Sang-Uck Kim	
-----------	--------------	-------------	-----	--------------	--

Replace battery with those of Samsung SDI only.

Use of another battery may cause a risk of fire or explosion.

Dispose of used battery promptly.

Keep battery away from children.

Do not disassemble and do not dispose of battery in fire.

8.8 Warning – Attached

-SAMSUNG	SDI	Confidential	Proprietary -
----------	-----	--------------	---------------

SDI

Spec. No.INR18650-15QVersion No.1.6Sang-Uck Kim

Handling precaution and prohibitions of lithium rechargeable cells and batteries

Inaccurate handling of lithium ion and lithium ion polymer rechargeable battery may cause leakage, heat, smoke, an explosion, or fire.

This could cause deterioration of performance or failure. Please be sure to follow instructions carefully.

1.1 Storage

Store the battery at low temperature (below 25°C is recommended), low humidity, no dust and no corrosive gas atmosphere.

1.2 Safety precaution and prohibitions

To assure product safety, describe the following precautions in the instruction manual of the application.

[Danger!]

Electrical misusage

Use stipulated charger.

Use or charge the battery only in the stipulated application.

Don't charge the battery by an electric outlet directly or a cigarette lighter charger.

Don't charge the battery reversely.

Environmental misusage

Don't leave the battery near the fire or a heated source.

Don't throw the battery into the fire.

Don't leave, charge or use the battery in a car or similar place where inside of temperature may be over 60 $^{\circ}$ C.

Don't immerse, throw, wet the battery in water / seawater.

others

Don't fold the battery cased with laminated film such as pouch and polymer.

Don't store the battery in a pocket or a bag together with metallic objects such as keys, necklaces, hairpins, coins, or screws.

Don't short circuit (+) and (-) terminals with metallic object intentionally.

Don't pierce the battery with a sharp object such as a needle, screw drivers.

Don't heat partial area of the battery with heated objects such as soldering iron.

Don't hit with heavy objects such as a hammer, weight.

Don't step on the battery and throw or drop the battery on the hard floor to avoid mechanical shock.

Don't disassemble the battery or modify the battery design including electric circuit.

Don't solder on the battery directly.

Don't use seriously scared or deformed battery.

Don't put the battery into a microwave oven, dryer ,or high-pressure container.

Spec. No.INR18650-15QVersion No.1.6Sang-Uck Kir	m
---	---

Don't use or assemble the battery with other makers' batteries, different types and/or models of batteries such as dry batteries, nickel-metal hydride batteries, or nickel-cadmium batteries. Don't use or assemble old and new batteries together.

[Warning!]

Stop charging the battery if charging isn't completed within the specified time.

Stop using the battery if the battery becomes abnormally hot, order, discoloration, deformation, or abnormal conditions is detected during use, charge, or storage.

Keep away from fire immediately when leakage or foul odors are detected. If liquid leaks onto your skin or cloths, wash well with fresh water immediately.

If liquid leaking from the battery gets into your eyes, don't rub your eyes and wash them with clean water and go to see a doctor immediately.

If the terminals of the battery become dirty, wipe with a dry cloth before using the battery.

The battery can be used within the following temperature ranges. Don't exceed these ranges.

The operating temperature is based on the cell surface temperature in the hottest position in pack.

Charge temperature ranges $: 0^{\circ}C \sim 50^{\circ}C$

Discharge Temperature ranges : -20 °C ~ 75 °C

Store the battery at temperature below 60 °C

Cover terminals with proper insulating tape before disposal.

[Caution!]

Electrical misusage

Battery must be charged with constant current-constant voltage (CC/CV).

Charge current must be controlled by specified value in cell specification.

Cut-off voltage of charging must be less than 4.2 + 0.05V

Charger must stop charging battery by detecting either charging time or current specified in cell's specification.

Discharge current must be controlled by specified value in cell's specification.

Cut-off voltage of full discharging and recharging must be over 2.5V.

others

Keep the battery away from babies and children to avoid any accidents such as swallow.

If younger children use the battery, their guardians should explain the proper handling method and precaution before using.

Before using the battery, be sure to read the user's manual and precaution of it's handling. Before using charger, be sure to read the user's manual of the charger.

SDI

Spec. No.	INR18650-15Q	Version No.	1.6	Sang-Uck Kim
-----------	--------------	-------------	-----	--------------

Before installing and removing the battery from application, be sure to read user's manual of the application.

Replace the battery when using time of battery becomes much shorter than usual.

Cover terminals with insulating tape before proper disposal.

If the battery is needed to be stored for an long period, battery should be removed from the application and stored in a place where humidity and temperature are low.

While the battery is charged, used and stored, keep it away from object materials with static electric chargers.

Safety handling procedure for the transporter

Quarantine

Packages that are crushed, punctured or torn open to reveal contents should not be transported. Such packages should be isolated until the shipper has been consulted, provided instructions and, if appropriate, arranged to have the product inspected and repacked.

Spilled product

In the event that damage to packaging results in the release of cells or batteries, the spilled products should be promptly collected and segregated and the shipper should contact for instructions.

Design of positioning the battery pack in application and charger

To prevent the deterioration of the battery performance caused by heat, battery shall be positioned away from the area where heat is generated in the application and the charger.

Design of the battery pack

Be sure adopting proper safe device such as PTC specified type or model in Cell Specification. If you intend to adopt different safety device which is not specified in Cell Specification, please contact Samsung SDI to investigate any potential safety problem.

Be sure designing 2nd protective devices such as PTC & PCM at the same time to protect cell just in case one protective device is fault.

Please contact following offices when you need any help including safety concerns.

SDI

Samsung SDI emergency contact information

Samsung SDI Cheonan factory QA

508, Sungsung-dong, Cheonan-si, Chungnam, Korea Tel:(+82)70-7125-1834 Fax:(+82)41-560-3697

Samsung SDI America office.

18600 Broadwick Street Rancho Dominguez CA 90220 Tel:(+1)310-900-5205 Fax:(+1)310-537-1033

Samsung SDI Taiwan office.

Rm. 3010, 30F., 333, Keelung Rd. Sec. 1, Taipei, Taiwan Tel:(+886)2-2728-8469 Fax:(+886)2-2728-8480

SAMSUNG

SDI

Spec. No.	INR18650-15Q	Version No.	1.6	Sang-Uck Kim	
-----------	--------------	-------------	-----	--------------	--

Additional remarks

- Cell Package : The bare cell is packed by which packaging material, PET tube.
- Model and Date code Marking : there are three lines on the cell tube as follows.

Line 1 : INR18650-15Q --- Cell Model Name Line 2 : SAMSUNG SDI ---Cell Maker Line 3 : 096 ---Part number of INR18650-15Q

- Lot marking : There are two lines on the cell metal can as follows.
 - Line 1 : 1129 --- 1st digit: line number ("1" means Line No. 1)

2nd~3rd digit: Model Name ("12" is INR18650-15x)

4th digit: Year ("9" is 2009)

Line 2 : 4E1C5 --- 1st digit: Month ("4" is Apr. ; A is Oct., B is Nov., C is Dec)

 2^{nd} digit: Date ("E" is 15^{th} day ; 1, 2 is 2... , 10 is A, 11 is B...)

- 3rd digit: Serial No. of winding
- 4th digit: Reel No ("C" is C reel ; A is A reel, B is B reel, ... F is F reel)
- 5th digit: Winding Machine No. ("1" is No.1 winder)

SAMSUNG

SDI

Spec. No.INR18650-15QVersion No.1.6Sang-Uck Kim

Revision history

Version	Date('yr-m-d)	Changes/Author	Reason of change
1.0	'06-06-27	First version	First version
		/Sang-Uck Kim	
1.5	'09.09.21	Dimension correction	Cell dimension modification
		Height 65.0 max → 64.60±0.15	
		Diameter 18.4 max → 18.15±0.10	
		Standard charge 0.91 \rightarrow 0.65A	Standard charge 0.5C
		Standard discharge 1300mAh	Adapting standard rated discharge 10A
		Standard rated discharge 10A	For cell w/o temperature cut-off during
		Max charge current 4A \rightarrow 6A	cycle life
		Max discharge current 15A $ ightarrow$ 18A	Based on practical performance
		Operating temperature base: surface	Based on cell surface temperature
		temperature of cell	
		Charge: 0 to 50 ℃	
		(recharge release < 45 $^{\circ}$ C)	
		Discharge: -20 to 75 ℃	
		(Re-discharge release < 60 $^{\circ}$ C)	
		Cell/Date code marking correction	
		Package number correction	96 in small box, 192 in master cartoon
		/Sang-Uck Kim	
1.60	'10.03.18	Max charge current 6A \rightarrow 4A	Testing facility
		/Sang-Uck Kim	